WELCOME



ICT an interesting teaching - learning Era, Year-2016

ICT has revolutionized the teaching learning concept world wide. Mr. Narender Singh Jambal has also used it as a supportive aid to make class room teaching learning since last eight years in different schools where served. I motivated hundred of students to attend ICT classes, motivated other teacher and community to opt new techniques for quality education. Imparted training to hundreds of teachers to make soft copy of lesson plans and to apply in their class rooms. Thousands of students got benefited, improved the quality of education and also enhanced the pass percentage of the respective schools as well of board classes examination. Govt. of HP awarded STATE TEACHAER AWARD for this outstanding contribution and for innovative practices in teaching learning process.ICT is very important devise to make our class room the SMART classroom. Let us make INDIA digital and achieve the VISION-2020.Narender Singh Jambal.


2002, GSSS G Mandi, Lecturer. Learned ABC of ICT from IT teacher and Students in IT Lab



2007 -12, GSSS **Rajgarh**, Mandi,HP(1)Aasstt Nodal Officer IT



Free rewritable DVDs distribution by Principal Sh G L sharma and female teacher to students for ICT education at GSSS Rajgarh.2008. An initiative of Mr Narender Singh Jambal for ICT.



Commendation

(ICT/IT Education facilitation)

In order to make the teaching learning interesting in the class room. Sh. Narender Singh Lecturer in commerce of this school has done remarkable efforts. He worked for establishment of ICT/IT in this school in the year 2007 and motivated the students to take admission in school and opt ICT/IT as one of subject. Student and teacher used the hardware and software for quality learning. He was appointed assistant no dal officer since 2007 to date due to his talent for this. School got following tools:-

i)	Monitors and CP4	5 Nos Back
ii)	Key Boards	5 Nos
III)	Mouse	5 Nos
iv)	UPS	5 Nos
v)	Modem & Internet connections	1 Nos
Vii	Digital Printers	1 Nos

Hundereds of students from 8th to +2 classes in benefited. Due to outstanding efforts of Sh. Narender Singh school improved overall quality of education. He also taught his students & accountany subject with the help of ICT. Students became ICT/IT friendly. To motivate the students for ICT/IT learning he also distributed DVD's in 2007 to 2010 free of cost to the students. He introduced e-learning firstly in this school. He is a great motivator and teacher and ideal for students. For making ICT/IT education popular among students and teacher of school and for innovative teaching his name also recommeded for state teacher award by the under signed in the year 2010.

Place: Rajgarh

Date : May 2/12.....

Principal
(G.L. Sharma)
GSSS Raigarh
Mandi (H.P.)

Principal Sh Hem Singh and Mr Narender Singh Jambal Giving free DVDs to students to opt ICT learning at GSSS Rajgarh Mandi HP.2010.



Sh Hem Singh Principal and Mr Narender Singh Jambal giving free of cost DVDs to students to encourage students for ICT education at GSSS Rajgarh in 2011, a sustainable effort of Mr Narender Singh Jambal for ICT learning.



Mr Jambal is using ICT soft and hard wears in computer lab to teach the students about accountancy. It made learning very interested and students also became able to use computer and to download the content related material from internet and to assimilate knowledge successfully. Ggreat effort 2007 to 2012



Effects of 107 in teaching - learning 9.5.5.5 RAJGARH Mandi HI Borrel Exam Result in RIO 4 Navarate Styl Sambul Lectures , Sudger Accountancy Into . 90 80 70 50 YEAR STNO Year chas Page 1 207-8 3115-9 100 2010-11 lap 2011-19 100 Self Attack

Merit Certificate

It is certified that Sh. Narender Singh Lecturer in commerce is working as Assistant Nod I office of ICT/IT education in this school since 2007. He motivated the student to apply ICT innovation for quality learning. Students are attending the ICT/IT classes and inculcating the ICT in their other subject and taking interest. It has improve the quality of education, increased the school enrollment, stoped the dropout and improved the school results also. He is also awarded by the Himachal Pradesh government "State Teacher Award 2010" for his outstanding work in the field of ICT/IT teaching-learning. He also taught the accountancy subject with the help of ICT, Students became easy to draw the effects by use of internet and applied in their learning. Students became e-learning familiar and build-up ICT friendly environment. The credit goes to Sh. Narender Singh. I wish him all the success in his future.

Place: Rajgarh

Date: 2012

Principal
GSSS Rajgarh
Mandi (H.P.)



कार्यालय ग्राम पचायत केहड

जित्तिल्ह् गुरुवात

Armeter 04182 Grove

प्रमाण पत्र

tin them the (many) and, from the eter fire, when inform at weether well by after प्रसन्ताम हो पार्ट हैं. क्यांकि हमाने हम 2007 में 2017 तक राजाय, राजमद (रावी) में काने कार्यास्त में प्रीतान इस पाठवाला का कायापताट करतो एक अनुकरणीय कप दे दिया है । इन्हें राष्ट्रीय विवास पुरस्कार/प्रयूप युक्ताकार से अलक्त करना पाटिए क्योंकि (i) movem में जिए इनके प्राप्त किए गए कार्य के किए rappo क की नकट क्रमीय पुस्तकार स्वस्य निजी है. जीव राजकीय पुस्तकार प्राप्त करने वाली यह पालकाल प्रदेश है. अवेली है. (३) इन्होंने पारासाला में कम्प्यूटर प्रयोगशाला की स्थापना करवाई व बावों को पोस्साहित किया. बाब ही इससे बह-संबद वाफिल्प की को व कम्पूटर कानीकि मध्यन में किया को प्रदेशका में ताचू करवाने में सकिए हो (5) इसी विद्यालय में राष्ट्रीय होता योजना ईकाई की स्थापना करवाई विसक्ते गायन से बच्ची में क्यान रोगा को भारता पैरा की इसने कार्यक्रम अधिकारी भी रहे (4) स्थानीय सीमी की संबर के लिए निमुक्त विकित्ता विवेद निज्ञानक नेत्र विकेश्य व दन्त विकिश्या विवर्ण को नामल बायोजन किया । रका पान विकेश अस का प्रदार्शनीए वार्च किए । निर्माव शिक्षण है साथ दर्गको सामधिक नार्च करके सैकडी पात सामाओ परीव अनुसूरित जाति व पिछवा वर्ष परिवारों को लामातित तिजा है । (६) प्रजायत, जिला विभाग और प्रशासन हुएक पाठमाला है ।। बाहर सीचे पए पावित्व की विश्ववादीय कार्यकर्या में लग में पूरा करने में माराण रहते हैं s (a) पर्योतस्य तरंकाण क्षेत्र में भी इसकेने अधने आवंदाताल में क्षम विभाग के सत्वांत्र के बच्चों को व स्थानीय काता को पोरस्तिका किया व 0000 पीधे विभिन्न प्रजातियों के शेषित करने में सकत रहे । (र) अपने विषय में पास्ताव है व क्षान-परिवास परिभाग पहले है । और नवेन्द्र शिक्ष मृतुमाणी, पेहनती, ईमानवार, कर्तव्य निष्य, धन विम गान्तांची मान्त स्वचान चन्द्र कोटी के प्रवस्ता, प्रथ्य प्रशासन शांका, देशमका, निविद्याद व्यक्तित्व बच्चों के प्रदेशे आजायका है और अनेको पार प्रशासन, सरकार व रखानीय तपुराध द्वारा सम्मातित क्रिष्ट् गए है । गाउँच बच्चो की गरायां। वे लिए व नार्य प्रश्नेन के लिए स्रोतन करते हैं । इसे यह खुरी है कि बाज विश्वासन प्रयोग लोक सेवा आयोग हाम से गई बुरुवाध्यायक प्रतियोगी परिका से मेरिट सूची ने प्राचन स्थान प्राप्त कर इस प्राप्तमाओं से असा पाठणात्मा में मुक्ताप्रमापक पन कर जा रहे हैं, साम ही गरकार से अनुसोध है कि इस्ते प्रधानावार्त पर्याच्या करते दुन इस पालपाला में निवृक्त बार्ड पालगाला जी सुशासित ठरे यह स्थानीय जनता की मान भी है : वनामत इनके मंग्रस प्रतिष्य सी कामच करती में में रामी के प्रेमण क्यांत है ।

> Cross of Man min Grand tim carno des Michigan State Land Committee

Govt. Of Himachal Pradesh awarded Mr Narender Singh Jambal lecturer as STATE TEACHER award on 5th Sept. 2010(teachers day)at Raj Bhavan Shimla for outstanding contribution in education and to make ICT learning popular among students, teachers and in the community.



Govt. High School Badhu, Mandi

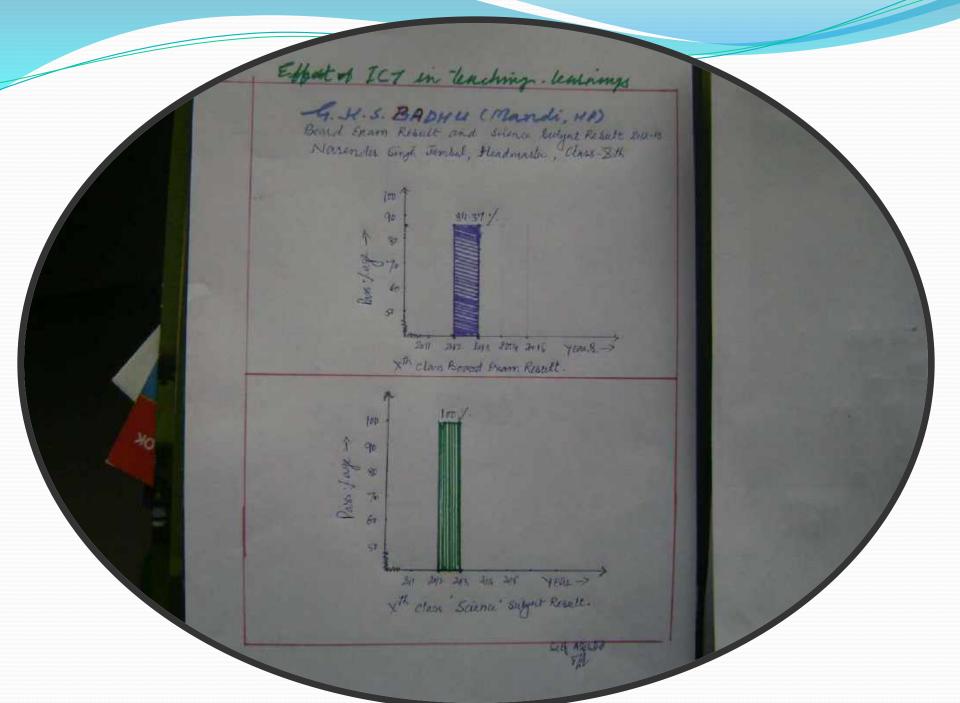
Mr Narender Singh Jambal joined as Headmasetr at GHS BADHU in 2012 after passing public service examination in merit. At this new school renovated computer lab, motivated teachers and students to use the ICT for better learning. I also the same to make class fruitful also involved the teachers.

GHS Badhu 2012-14, As Headmaster



At GHS BADHU teacher is also motivated and trained to use ICT, and e-content they also applied it, results got improved.2012-13.





GHS LOHARA,2014-16, as Headmaster

On public demand of Lohara Panchayat, Govt. transferred me from Badhu to Lohara in Jan. 2014. I joined at Lohara but there was no ICT facilities. I motivated school management committee and requested the department to install ICT lab in this school ,got success, training given to teachers to use ICT as supportive aid and were given training to prepare lesson plan by the use of MS Power Point. They applied group strategy as were directed to do so, I got success ,improved results and quality education. It encouraged me to go further and using ICT whenever got opportunity.

As per joining at GHS Lohara I started to install ICT Lab.In photo work is in progress in my presence.



Checking the proper installation of Interactive Board and setting of projector in Class room at GHS Lohara.



Personally inspecting the installation of 10 computer in ICT Lab at GHS Lohara Mandi, HP.



Personally imparting instructions and demonstrating the use of Interactive Board among the teacher and students in smart classroom at GHS Lohara.

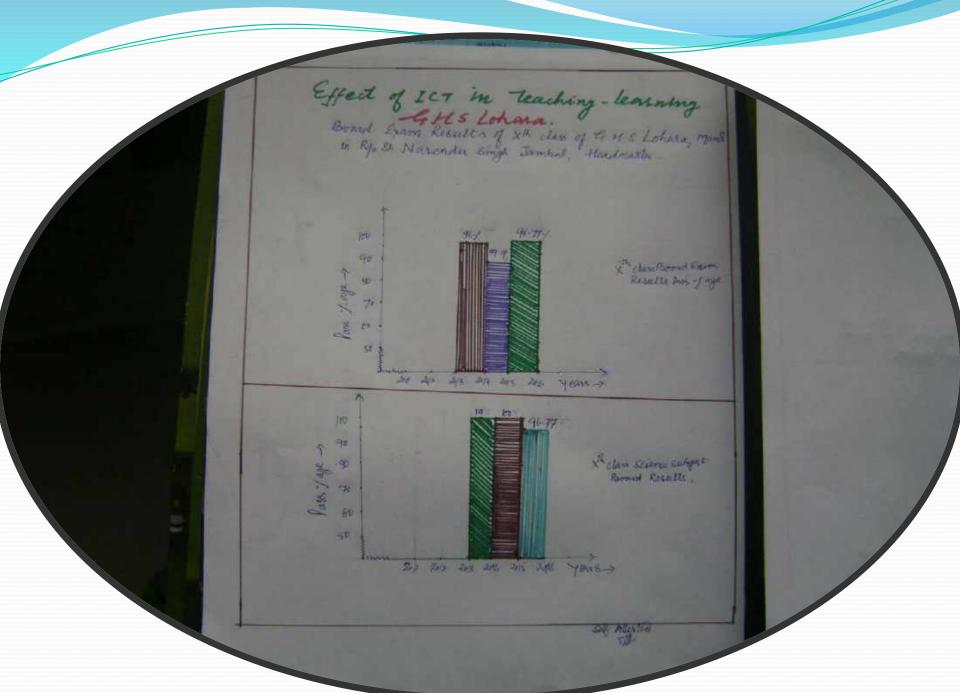


IN class room now teacher is trying to operate the interactive board and also using projector for effective teaching learning at GHS Lohara, Mandi, HP



Mr. M.L. Azad additional director of higher education inspected my school and highly appreciated the work done by me for ICT and its optimal use to make learning process effective in the school where 98% students are SC & OBC and BPL.





Under my dynamic leadership quality of education get improved, as its result student got position in 10th class for this Hon"ble Director Higher Education awarded student of this school with LapTop in a public function



Two students of GHS LOHARA awarded with LapTop by Director of Higher Education in public function.



Merit certificate issued by SMC GHS Lohara Mandi for ICT.

Merit Certificate (ICT Education)

Quality education is the major concern of the days. In order to make teaching learning interesting in the class room is a big challenge Mr. Narender Singh Jambal has done excellent work to install ICT lab in the school during his tennure wef. Jan 2014 to April 2016. There are ten computers, two projector, one web-camera, two interactive boards, broadband connection of internet in this school. It became an outstanding school now. E-learning is facilitated by Mr. Singh. Teacher and students are using frequently these available Hard and Softwares. Mr. Singh has also created school web-site www.ghslohara.in. Which is helping the students, parents and community to know about the updates about the school and various schemes. SMC appriciate this outstanding efforts of Mr. Singh to make the school different. SMC wish all the best to him.

(Jai Ram)
President
SMC, GHS Lohara,
Mandi (H.P.)

Honour by gram panchayat Lohara.



ग्राम पंचायत लोहारा

विकास खण्ड बल्ह वासील बल्ह, जिला मणी (कि पर)-175027

प्रधान : श्रीगती सता देवी छप-प्रधान : श्री चरंजी लाल

मोत : 89881-46966, 94181-16900

मीठ - 98163-73406

espirate.

प्रमाण पत्र

Reticus Inc. 12.014

प्रभागित किया जाता है कि भी नरेन्द्र सिंह, पुरुषाध्यापक पा स वि लोहारा में वर्ष 2014 से कार्यश्च हैं. अपने कार्यकाल में इन्होंने पात्रशाला में बच्चों के बहुमुखी विकास के लिए कार्य किए, पाद्रशाला में शीधालय विभीण, भवन निर्माण का कार्य करवाया, शिक्षा का स्तर सुधारने के लिए कम्प्यूटर जैन की स्थापना करवाई, अर्थजी माध्यम से नच्चों को शिक्षा प्रयान कर रहे हैं। अन्य अपित में इनके प्रयासा से पाठशाला को लाखों अपए की सम्पतिया प्राप्त हुई है। विभिन्न आखासन संप्रकार द्वारा भीचे दावित्वों को पूर्ण करने के लिए सर्वेच अपणी पहले हैं। पाठशाला में विशेष सम्बन्ध य साजाओं के लिए विशेष शीचाल्य भी निर्मित करवाए, यह सुविधा केवल इसी विसालय में हैं। सभी के लिए प्रेरणा स्त्रोत है इनके सपरोक्त कार्यों से प्रवासत के सेकडी पाज-पानाओं, पठिलाओं, वृज्ञों को लाम पान्त हुआ हैं। मैं इनके सफतवल मिक्स की कामना करवी हूं व सहयोग के लिए प्रस्थान देती हैं।

वशान : लोहाश

R-110 : 1140 2016

लवा देवी (प्रधान)

वाम पंचायत लोहाश

creekter weet, Green weath (Moun)

शिमला, वीरवार 28 मई, 2018

4

शानिवार SATURDAY 28 मई 2016

मंडी-कुल्लू केरारी

बाल्ट स्कूल के मुख्याध्यापक सम्मानित

मंदी, 27 मई (सकतानी)। शुक्रमार को बेट्ड क्षेत्र की राजकीय उच्च पाठहाला बेट्ट के मुख्याध्यापक भटेंड सिंह जान्यल को छाईट में आयोजिल एक कर्मकम के गौराम ही सी. मडी संवीध क्षदम से अध्याजिल किया। नरद विह जम्बात को यह सममान राजकीय उच्च पाठमाला लोहारा में मुख्याध्यापक के पढ़ पर रहते हुए उन्होंने पाठमाला लोहा के लिए दिया ज्या। लोहारा में कर्मरेश रहते हुए उन्होंने पाठमाला में आई सी.टी. की स्थापना पाठवाई व बच्चों को इसका लाभ विल्वासा, जो काफी सराहनीय रहा। इस मौके पर डाईट की प्रधानाधार्य है मेल नामी य अध्य स्थाप सीहत जिला की 45 पाठशालाओं के प्रधानाधार्य मैंजुन रहे।



हमीरपुर, शनिवार 28 मई, 2016

डीसी ने सम्मानित किए नरेंद्र

गंडी. अल्ट स्कूल के मुख्याण्यापक नेंद्र सिंह जंबाल की ठाइट में आयोजित कार्यक्रम में डीओ सदीप कदम ने समानित किया। नेंद्र सिंह को यह सम्मान शिक्षा में युणबत्ता लाने के लिए प्रयानों को लेकर दिया गया। लोहारा में कार्यरत रहते हुए उन्होंने पाठशाला में आईसीटी की स्थापना करताई व बच्चों को इसका लाग दिल्लाया।

धर्मशाला. मुरुवार, २६ मई. २०१६

दिव्य हिमाचल



divyahimachal com

मुख्याध्यापक नरेंद्र सिंह जम्वाल को मिला सम्मान

नेरचीक — राजकीय उच्च पाठशाला बाल्ट के मुख्यास्यापक नरेंद्र सिंह जम्बाल को मंद्री के हीसी संदीप कदम ने शिक्षा के क्षेत्र में सराहनीय कार्य करने के लिए सम्मानित किया। नरेंद्र सिंह जंबाल को ठाइट मंद्री में आयोजित एक कार्यक्रम में सम्मानित किया गया। नरेंद्र सिंह जम्बाल को यह सम्मान राजकीय उच्च पाठाला लोहारा में उनके कार्यकाल के

हेडमास्टर नरेंद्र जंबाल सम्मानित



बाल्ट स्कूल के मुख्याध्यापक को डाइट में सम्मानित करते डीसी संदीप कदम।

सिटी रिपोर्टर मंडी

बाल्ट स्कूल के मुख्यध्यापक नरेंद्र सिंह जंबाल को डीसी संदीप कदम ने डाइट में उन्हें शिक्षा के क्षेत्र में बेहतर कार्य के लिए सम्मानित किया। जंबाल की ये सम्मान सर्व स्कूल लोहाय में 2014 से 16 तक शिक्षा गुणवत्ता प्रयासों के लिए दिया है। उनके कार्यकाल में स्कूल में आईसीटी शिक्षा शुरू हुई। जंबाल ने बताया कि लोहारा स्कूल ने केवल जिला में बल्कि देश का पहला प्रथम हाई स्कूल बना है जिसकी अपने वेबसाइट है। इसका लाभ बच्चे और अभिभावक उठा रहे हैं। उन्होंने बताया कि ऑईसीटी द्वारा बच्चों व अध्यापकों को अनेकों बहुमूल्य जानाकरियां प्राप्त होंगी और बच्चों की शिक्षा में गुणात्मक सुधार होगा।

प्रस्कार देकर सम्मानित

को उनके वर्ष 2014 से 16 के क्षर्यकाल में शिक्षा मे

गुणवत्ता के सराहनीय प्रयास को देखते हुए प्रशस्ति पत्र व

स्मति विद्व देकर सम्मानित

किया गया। राजकीय उच्च

किया है। डाइंट गड़ी में आयोजित कार्यक्रम में मुख्याच्यापक नरेंद्र जम्माल

2 । दैनिक जागरण

धर्मशाला, उत्त मई 2016

एक नजर

उपायुक्त ने नरेंद्र जम्वाल को किया सम्मानित

नेरचीक : शिक्षा के क्षेत्र में उन्तुन्द एवं मुणालक प्रयासों के लिए मुख्याच्यापक नरेंद्र सिंह जनवाल को उपायकत संवीध कदम ने



मंडी डाईट में शिक्षा के क्षेत्र में बेहतर कार्य करने पर अध्यापक नरेंद्र को पुरस्कृत करते उपायुक्त सदीप कदम।

अध्यापक नरेंद्र को पुरस्कृत करते उपायुक्त सदीप कदम। पाठशाला लोहारा में आदरीटी शिक्षा की स्थापना करताना व हजों को इस शिक्षा का लाभ दिलवाना महत्वपूर्ण है। उनके नेतृत्व में सरकारी क्षेत्र में पाठशाला लोहारा प्रदेश में ही नहीं, बहिक देश भर में पहली ऐसी पाठशाला बन गई है जिसने

AS SRG (science)member in RMSA I trained hundreds of teachers at DIET Mandi for ICT teaching learning process.




Mr. Jambal is helping the teachers of Mandi to use ICT for formation of Lesson Plan e-content of science subject at DIET Mandi, HP.




Mr. Jambal is giving training to teacher s at DIET Mandi to use ICT for lesson Plan, an untrained individual got trained with in 5 to 10 minuts to use PPT for preparation of lesson plan



Mr. Jambal is helping the teachers about use of ICT and formation ofe-content in Lab at DIET Mandi to form lesson plan.



Mr jambal giving tips to participants about effective lesson plans at DIET Mandi.



Feed back by participants about ICT

FEEDBACK REGARDING FIVE DAYS TEACHER THAINING PROGRAMMS CONCENCED w.o.f. September 18 ,2015 to September 22,2015 at DIST Mand4 in T/o DRG under RMSA .

Before attending the said training programme we were reluctant to attend it but after five days completion of the training we were quite changed and thankful. We gained a lot of experience and hence creativeness in our ideas , we admitted the fact that " change is the only unchangeable law of nature ".

During the training we were very excited to learn by the RMSA team presided by Sh. Narender Singh Jambal and assisted by RP's namely Sh. Kishori Lal Thakur , Sh. Bharat Kashyap et al . Earlier to this we used the traditional method of teaching and also the old prayers , National Anthem , Vande matram tune and pronunciation get improved under the guidelines of the said team .

Now we have moved from blackboard to ICT Lab. The results are now quite fruitful to achieve the real goal of education. Our timings during the training was from 10:30AM to 5:00 PM. There we learned to use low cost teaching mids and hands on tools for teaching learning process, we have worked over project. MS WORD, MS Excell, Power Point Presentation (PPT), important basic concept of computer science and learned how to prepare the longer plans.

Now students are in a position to learn and understand the concepts easily without any stress or strain. We are of the opinion that such training programs should be organized during holidays in order to facilitate the teaching and not to suffer the classes in schools. Under Swayam Sidham Project we were taught that there will be group formation at school level. Distt. Level and State level which will be interlinked with each other under a web portal, where we can login any time. Problems related to various subjects and quartes can be put on there, after a very short time one can get exact solution with absolute accuracy to deliver among the students.

In brief we conclude the two methods of teachings , using ICT we will be most resourceful , exact and innovative in our approach of teaching learning method . ICT technique should be imparted in schools with scrive participation of teachers and students .

ICT METHOD V/S TRADITIONAL METHOD:

The rapid growth of Information and Communication Technologies (ICT) has challenged the traditional methods of teaching. The teaching mathed is now divided into two different ways of thinking on education, one is traditional and other one is ICT Method. Most of the

Feed back and amounts have explored new methods of teaching and believe the action of teaching and believe that the traditional method of teaching. We noticed a significant difference between the

and of teaching. We noticed a significant difference between the traditional as well as ICT Mathod. The traditional role of teaching fernies on the teacher as organizers of learning activity, providers of information and experts of knowledge. The teacher carries too much of responsibility for teaching in the classroom to make sureverything they are teaching is understood by the students or we can say there is a typical way to control class where the teacher teacher using blackboard, explains concepts, take students to copy and makes sure that students are paying attention. Besides that, the traditional way also focuses on inculcating discipline among students and building their character . The progress in (ICT) has challenged the teachers' way of thinking and changed the educational landscape clobally. As a result , the recent decades have noticed rapid and radical changes in the educational environment. It is now widely accepted that the new method (ICT) is the best way to have attention of the new generation and make them interested in subjects. The ICT method also helps the students get actively involved through hands-on activities rather than teaching thum by traditional method. The role of a teacher has changed now. In his new role, he is now treated as an advisor, manager and facilitator of learning and also as a developer. of skills. The use of ICT method develops the student-teacher relationship, where the teacher acts as an observer; standing back to let learning happen and lets the students solve problems. In this case the teacher is responsive to students' cognitive needs and development. The ICT is used in modern teaching to promote interaction, support creativity, active learning, high order thinking etc. We have noticed that the evaluation of teaching and learning process improves the quality of both teaching and learning today. Actually it creates a high level of responsibility among teachers and students which in turn produces butter results. Teaching and learning process which uses ICT as well as traditional should therefore be subject to evaluation. The traditional approach of teaching was considered as formal teaching mathod, it involves the direct flow of information from teacher as sage to students as receptacle. Use of ICT in teaching develops higher order skills such as collaborating across time and place and solving complex real world problems. It improves the students' perception and understanding of the world. ICT may contribute to more and better learning. It seems to us that the use of ICT in teaching can empower teachers and learners, transforming teaching and learning processes from being highly teacher dominated to student-centered, and that this transformation results in increased learning in students. We are also of the opinion that there should we a proper co-ordination between traditional methods of teaching ,



Feedback

where the students sometimes get bored and need change. The ICT brings better quality of material to the classrooms and libraries. It provides variety in the presentation of content which helps learners in concentration, better understanding, and long retention of information which is not possible in case of traditional Methods. The use of Information and Communication Technology has not only improved the quality of higher education in the past decade but has brought a revolution in the process. The reason being, the effectiveness of the teaching mathod.

Presented By

(1) Dr. Vinod'Rumar Sharma Lect. In Biology , GSSS Dhaner (Patrighat) The. Baldwara , Distt. Mandi (H.F.) Contact No. 9418156705

(2) .Ami Chand Sharms

Lect. In Chemistry ,

GSSS Dhaner (Patrighat)

Teh. Baldwars , Distt. Mandi (H.P.)

Contact No. 9418391442.

Copy to :

1. D.C. Mandi

2. Director of Higher Education Shimla .

3. Deputy Director of Higher Education (RMSA Co-ordinator).

4. Principal , DIET Mandi (B.P.)

Merit Certificate by DIET Mandi

Merit Certificate

as Headmaster at GHS Balt. Mandi. He is the member of state Resource Group (Science) since 2013 and has trained hundred of science teacher of Mandi district in the science subjects since 2013 till date. He used ICT innovative teaching-learning during the training and imparted training to form lesson plan soft copy by using PPT. He also trained these teacher to used effects of internet in their teaching in class room. The quality of training is outstanding and I had personally evaluated the same. These teachers applied this learning in their classes and improvised the results also. In order to make the ICT/IT learning popular among the teacher the efforts of Sh. Narender Singh are outstanding and deserves to be decorated with honour.

Place: Mandi

Date: April 2016

Training at SIEMAT Shamiaghat(shimla)

Mr Jambal is working as a member SRG(science) since 2013 and participated in workshops organized by SPO (Shimla) at SIEMAT Shimla to form Lesson Plan, Learning Indicator and question bank for 9th and 10th classes, these were implemented in himachal pradesh successfully .It enhanced pass percentage and quality education in the state as was evident from base line and end line survey reports issued by education department of himachal pradesh

At SIEMAT Shimla Mr jambal is using ICT for preparation of Lesson Plan, Learning Indicator and Question Bank in different workshops



Mr. Jambal is helping member of group in ICT lab at SIEMAT shimla during workshop of e-content formation



Learning Indicator and e-Content Science, 9th and 10th, RMSA



Learning Indicators


Class - 9th

All Subjects

WHAT SKILLS, ATTITUDES AND
DISPOSITION
DO OUR STUDENTS NEED FOR THEIR FUTURE?



Rashtriya Madhyamik Shiksha Abhiyan State Project Office Shimla, Himachal Pradesh




E-content and Links

CHAPTER 1 Matter in our Surroundings

GENERAL OBJECTIVES:

- 1. To promote spirit of enquiry, experimentation and observation.
- 2. To interpret the impact of various phenomena on our day to day life.
- 3. To promote problem solving and scientific attitude among the students.

Curricular	Pedagogical process	Learning Indicator
expectations Concept of Matter	f Teacher will show the diagram and manage Group discussion on matter with students, encourages them to observe the things around them. And classify them on the basis of their observation into solid, liquid and gases. Diagram showing matter	Students Identify and classify the matter.
		They recognize matter.
**	SUGGESTIVE ACTIVITY Teacher encourages the students to Collect book, pencil, sand, stone, wood block, water, and syringe filled with air or air filled bulloons and separates them according to their physical state. School building made by bricks, sand in particle form.	They recognize the state of matter
	By grinding Brick into fine powder (demonstrate to show the smallest possible size of grinded brick in classroom)	Students Develop a idea about the size of particle.
	Beaker filled with marble (kunche) and add 50 ml of water in it Add one spoon of sugar in 50 ml of water and record observations.	They explain the particles of matter, movement and diffusion of particles and effect of temperature.



CHAPTER-1 CHEMICAL REACTIONS AND EQUATIONS

- GENERAL OBJECTIVES 1. To promote spirit of enquiry, experimentation and observation.
 - 2. To interpret the impact of various phenomena on our day to day life.
 - 3. To promote problem solving and scientific attitude among the students...

(O Promose)	i deal process	Learning Indicator
Curricular expectations Chemical reactions Chemical equations Writing a chemical equation Balancing of chemical equation	Pedagogical process Pedagogical process Teacher ask the student to observe the following things at your home and record the observations Milk is left at room temperature during summers. An iron tawa/pan/nail is left exposed to humid atmosphere. Grapes gets fermented. Food is cooked. Food gets digested in our body. We respire. Suggestive activity Activity 1.1, 1.2 and 1.3 p2 (HPB*) Perform activity 1.1 with the help of teachers a Mg ribbon rub it first and then place on a burner and note the observations. Keel your eye away from the flame. What do your eye away from the flame.	5. Change in temperature 6. Writing and balancing of chemical equations
Types of chemica reactions a. Combination exothermic reaction	observe? Teacher can explain the above experiment with the help of following video for effective teaching learning http://www.youtube.com/watch?feature=yer_detailpage&v=NnFzHt6l4z8 Teacher_will_encourage_the_student perform activity 1.4p8 (HPB_)	to Students recognise the change in temperature and explared combination and exothermic reactions.

	Teacher will encourage the student to perform activity 1.10p16 (HPB*) Teacher will ask the students to take sodium sulphate solution in one test tube and barium chloride solution in another test tube and then mix the two solutions and record the observations Suggestive activity Teacher will show following Youtube video to their students for effective learning This video shows double displacement reaction of silver nitrate and sodium chloride http://www.youtube.com/watch?feature=player_detailpage&v=eGG3E14mwok	
Oxidation and reduction Effect of oxidation in daily life	Teacher will explain about oxidation and reduction, also encourages the students to make a list of oxidation and reduction reaction in our day to day life e.g. Photo synthesis is an example of oxidation and reduction reaction 8CO ₂ = 6 H ₂ O + hight \rightarrow C ₂ H ₂ O ₂ + 6 O ₂	Students explain oxidation and reduction and their effects in daily life.
Corrosion	Teacher will explain about corrosion, also encourages the students to collect and make a list of corroded material at your home and in surroundings. The following picture shows rusting of iron	Student explain about rusting, corrosion and their characteristics
Rancidity	Suggestive activity is: Following u tube videos showing corrosion	


Govt. Sr Sec School Khuhan,Siraj-2,Mandi

In the year 2016 got promoted as principal and joined at GSSS Khuhan which is located in remotest and hard area of Mandi district ,it is not connected with road. There is lack of building and infrastructure. ICT lab is there. Six post of teachers are vacant. In order to rearrange work load of teacher I motivated them to use ICT in there teaching learning process. Member of community and students also apprised about the value of ICT. Training sessions organized for them. Now teachers and students became adaptable toward ICT. It has opened new door of learning for them.

GSSS Khuhan, 2016-17 as Principal




SMC in ICT Lab, Public Participation, GSSS Khuhan



I got success to bring the local community to my smart classroom and made aware about ict and e-contents used for there children's for quality education at GSSS Khuhan.



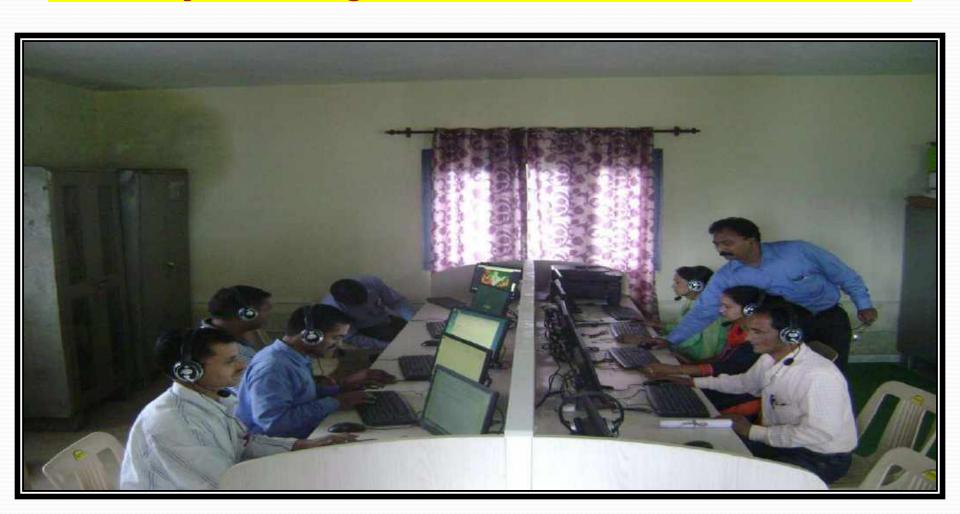
A group of students is given training to use ICT and e-content for quality learning in lab.



In smart classroom students are encouraged to take part in learning process, in this one student read the content another explain and one more write the difficult word on the green/black board. Every student is given the chance to perform in groups. Result oriented innovation.Participatory learning.



At GSSS Khuhan training workshop are arranged to make them ICT loving and its users, special attention is given to female teachers. They are now taking more interest to use ict tools for students learning inside the class and keep them busy in learning.



Mr. Narender Singh Jambal, Principal, discussing at GSSS Khuhan about quality education of students with their parents & panchayat body and use of ICT in learning and its importance in everyones life.



Panchayat pradhan and members are enjoying the ICT use in learning in computer lab at GSSS Khuhan, Mandi, HP.



Training the teacher at GSSS Phagwash about ICT and e-content use in class room teaching.



Presentation by teacher and use of ICT as supportive tool at GSSS Phagwash.



Motivation for new learning through ICT and e-content By Mr. Jambal.



Imparting training to **Principal,Headmaste** and CHT of different Sr. Sec. High & primary school of Mandi Distt. Of Himachal Pradesh, insisting for ICT use in school.



Mr. Narender Singh jambal at DIET Mandi in a training programme for Heads & effective use of ICT, A successfull programme.



Training to Heads & use of ICT and healthy interaction with heads at GSSS Bhangrotu.



ICT Knowledge dissemination among masses



practices in the classroom for students quality learning.(EVS). Used PPT and MS World as a ICT Tool.

WATER

CYCLE.

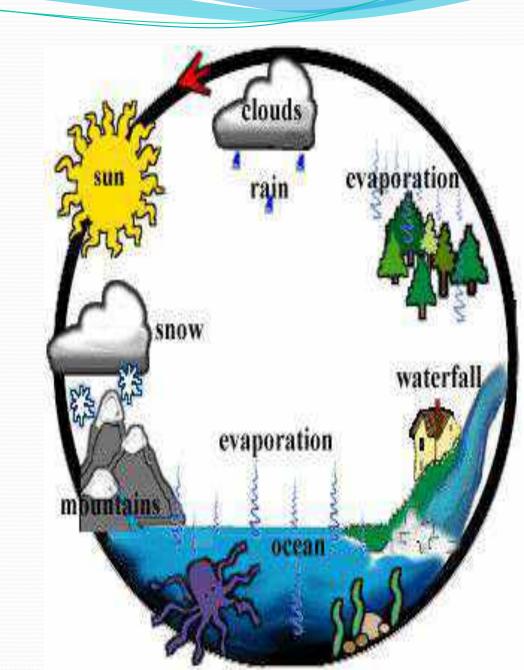
DEAR

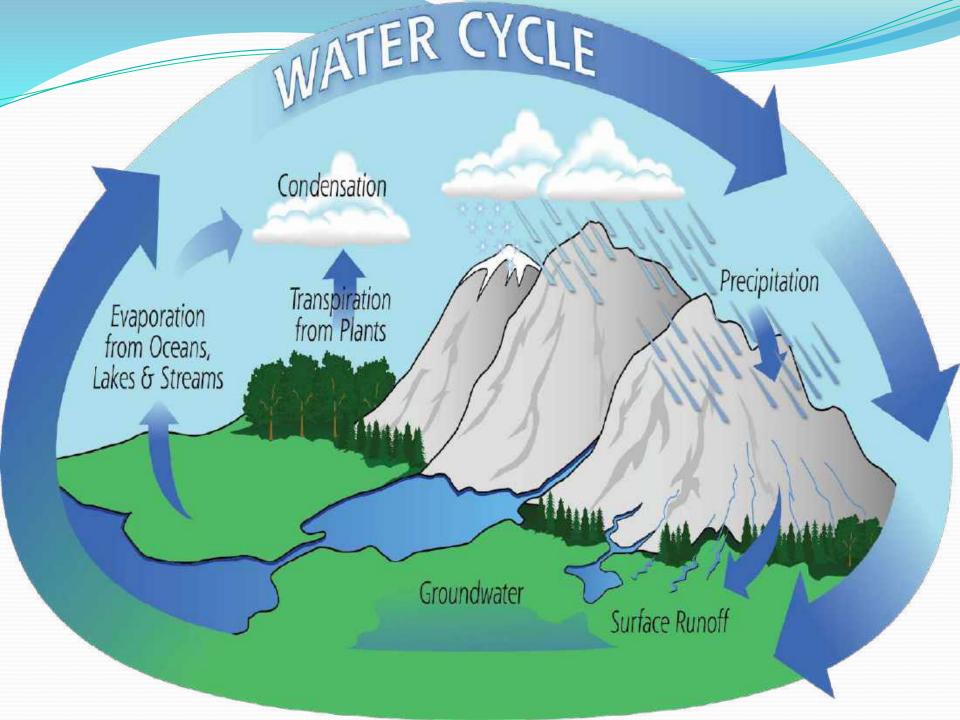
STUDENTS WATER IS ONE OF BEST COMPONENT OF ENVIRONMENT, IT IS IMPORTANT TO KNOW ITS CYCLE.ONE CAN LEARN AND ENJOY IT.

Objectives of water cycle are as:-- One will became able to understand about

- (1) Evaporation.
- (2) Transpiration.
- (3) Precipitation.
- (4) Storage.
- (5) Condensation. Etc.

Water Cycle Most of the Earth is covered by water. Almost all water on the Earth transfers from the Earth's surface to the atmosphere and back in a continuous process called the water cycle. In this way water on Earth is constantly recycled





process through which water cycle take place

I. Precipitation

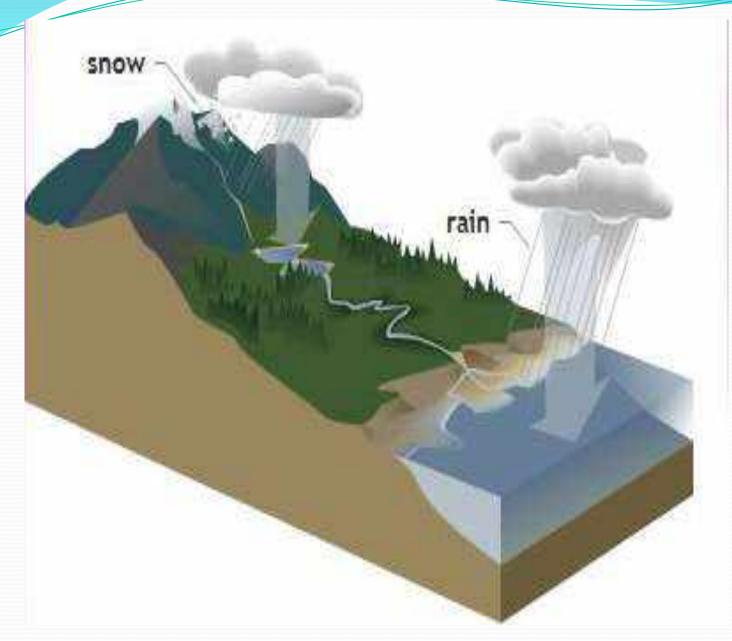
II. Storage

III. Run off

IV. Evaporation and Transpiration

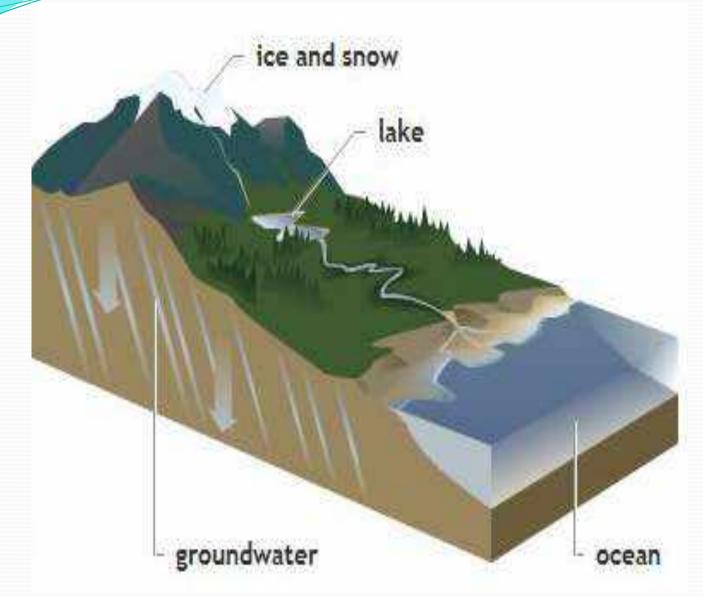
V. Condensation

Precipitation



The water that falls to the earth is called **Precipit** ation. **Precipitat** ion consist of rain, snow and other form of moisture

Storage



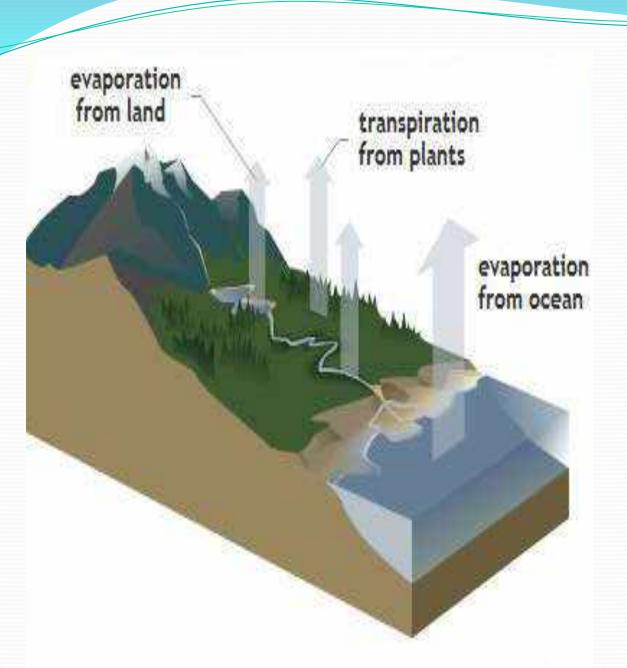
Precipitation is stored on Earth as snow and ice and in streams, rivers lake and oceans. Some precipitation sinks into the ground and is called ground water

Run off

melting snow and ice runoff groundwater flow

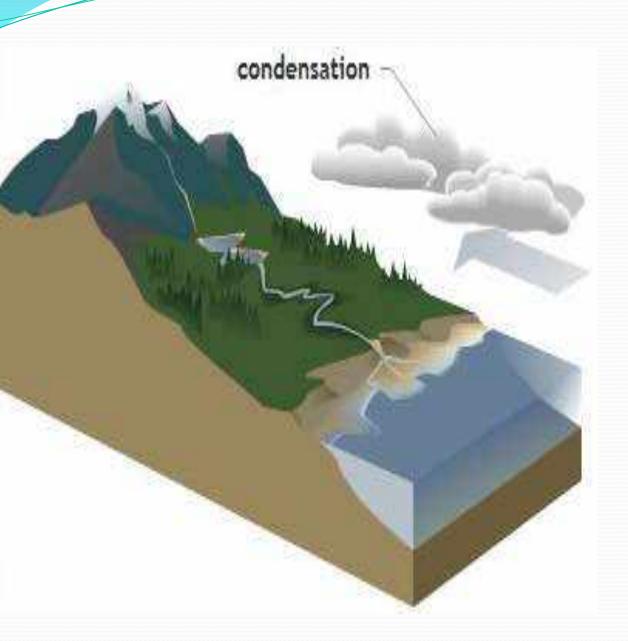
Water that flows from land into streams, river, lakes and oceans is called runoff. **Ground water** also runoffs from the area that have more water to areas that have less

Evaporation and Transpiration



Water in oceans and on land is absorbed into atmosphere by a process called evaporates, it changes from liquid into a gas called water vapour Water can also evaporates from plants in a process called transpiration

Condensation



In

condensation, water vapour in the atmosphere changes into ICE crystals or water droplets when air gets cold enough. These crystal or water droplets in a cloud get heavy enough, they falls to earth as precipitating

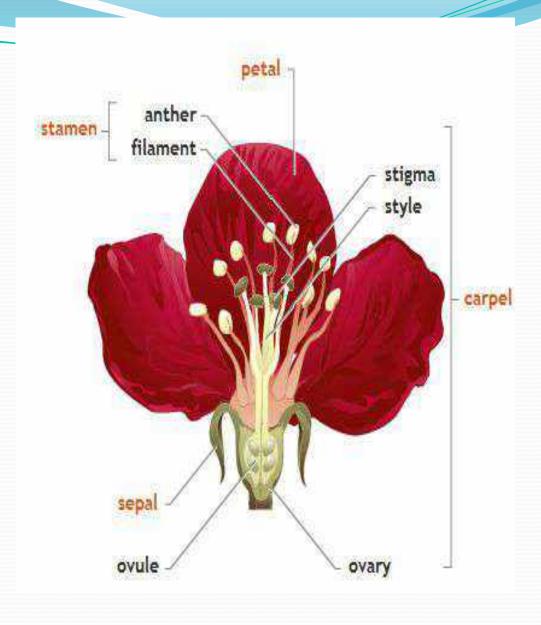
Evaluation:-Lear

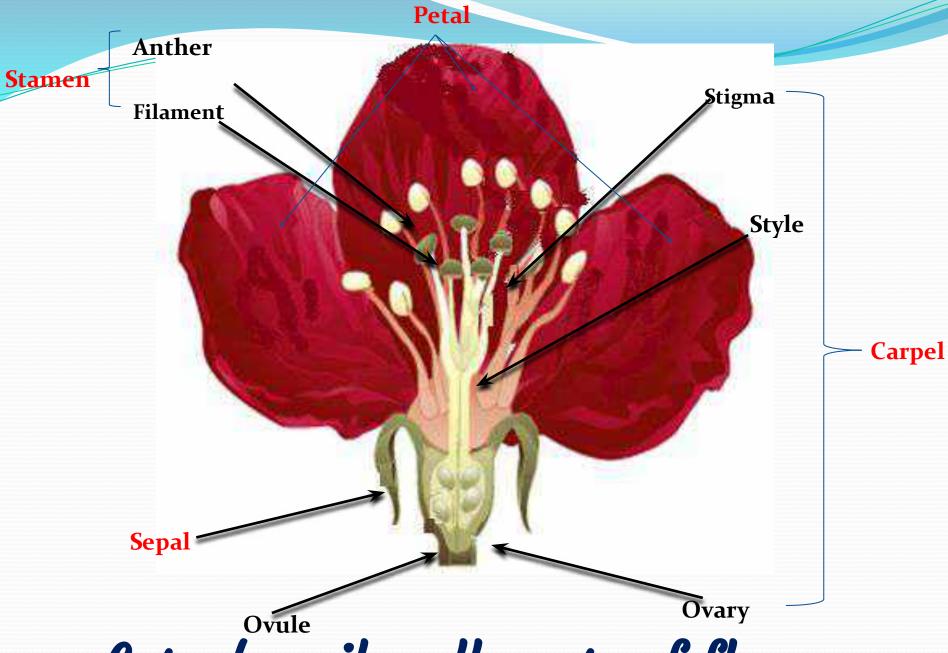
ning can be tested as, (1) What is Precipitation? (2) Explain storage? (3) Describe about evaporation? (4) What does you mean by Transpiration? (5) Explain Condensation.

Parts of Flower

Let us make easy to learn parts of flowers (6,7,8,9,10 classes)

The Flower is formed by the sepals, the petals, one or two circles of pollen-producin stamens (inside the petals), and the carpals, which the are innermost parts of the flower





Lets describe all parts of flowers

Students and teacher can learn easily inside and outside the classroom about parts of various flowers and can apply this knowledge in his/her life and will became capable to remember parts of flowers throughout life.

Thanks

National ICT award for teachers-2016 To Mr Narender Singh Jambal







2017-20,0/o Dy Dir Ely. Edu. Mandi as DY DEO and also act as DDEE Mandi




Use of ICT during covid-19

In on line teaching learning, Her Ghar Pathshalla class 1st to 8th.
 2.

On Line MDM distribution for 66000 children at their native place.

2020 to date as Principal GSSS Mahun Nag, Karsog, Mandi, HP

































Thanks to

- Govt of India, MHRD, NCERT, CIET
- Govt of HP, Deptt of Education, Dir Hr Edu, Dir Ely Edu, SPD(rmsa/ssa) and all staff
- Dy Dir Hr Edu, Dy Dir Ely Edu Mandi, My previous heads, DIET Mandi and all official.
- All Teachers, Students, Public.
- My Family
- Joint Dir. Prof Raja Ram Sharma, Dr Behara and team members.
- With out all it was not possible.
- Become First Principal of HP, won this award.

Start to learn by the use of

ICT and become

SIMART

Narender.

Thanks, The End for new begining

